

ANDREUCCI & HOISL DESIGN








"THE THREE OLDEST FORMS OF ART WERE ARCHITECTURE, COOKING AND CLOTHING."

SAMUEL TAYLOR COLERIDGE








#LinkStories





DEDICATED TO THOSE WHO FEEL READY TO REVOLUTIONIZE THE GENERAL IDEA OF DOMESTIC SPACE: IN SHORT, LINK MEANS CONNECTION. IT'S A SINGLE LINE, JOINING REAL SPACES AND EXPERIENCES. THERE ARE NO MORE SPACES DEDICATED TO JUST ONE ACTIVITY AS EVERYTHING IS INTERTWINED WHILE CELEBRATING THE UNIQUENESS OF THE PROJECT.





ANDREUCCI & HOISL DESIGN

"THE IDEA OF A PROJECT COMES FROM THE SEARCH FOR A FUNCTIONAL APPROACH TO SPACE: WE FOCUS ON THIS SPACE IN ORDER TO PROVIDE IT WITH FUNCTIONALITY EITHER WHEN USING IT OR BEFORE AND AFTER; WE CREATE THUS AN EFFECTIVE AND PLEASANT SPACE IN EACH MOMENT OF LIFE."

ANDREUCCI& HOISL



ANDREUCCI & HOISL DESIGN

A FORWARD-LOOKING COLLABORATION

THE COLLABORATION WITH ANDREUCCI & HOISL STARTED IN 2016 WITH THE PROJECT "PASSEPARTOUT". THE PURPOSE: REVOLUTIONIZE FROM THE INSIDE.

THE PROJECT FOLLOWS A SUBTLE, DEEP AND COMPLETE LOGIC.

THEIR SIGHTS WERE SET ON DEVELOPING AN OPEN AND FLEXIBLE SYSTEM BASED ON CONTAINERS AND KITCHENWARE, DIFFERING FROM A DESIGN AND MATERIAL POINT OF VIEW AND LENDING THEMSELVES TO A WIDE RANGE OF PURPOSES. THE RESULT? A SYSTEM WHICH TOTALLY REDEFINES KITCHEN LIFE WITH A SERIES OF NEW FUNCTIONS AND UNEXPECTED TWISTS.





SNAIDERO STYLES

SNAIDERO STYLES

"DESIGN CREATES CULTURE. CULTURE SHAPES VALUES. VALUES DETERMINE THE FUTURE."

ROBERT L. PETERS

STYLE

*STYLE IS SUPERIOR TO TRUTH, IT CARRIES WITHIN IT

THE PROOF OF ITS OWN EXISTENCE*

GOTTFRIED BENN

"STYLE IS IMPORTANT. MANY PEOPLE SCREAM THE TRUTH BUT WITHOUT STYLE IT IS HELPLESS".

CHARLES BUKOWSKI

THE KITCHEN FURNITURE COMBINES STYLE, FUNCTIONALITY AND PERSONALITY.

KNOWING THE DIFFERENT SNAIDERO FURNISHING STYLES CAN BE VERY HELPFUL IN EXPRESSING YOUR OPTIONS AT THE BEST AND CHOOSING AMONG THE SEVERAL DECORATION ALTERNATIVES.

THE REALLY FUNNY THING IS TO TRY OUT AND MIX!

HERE'S OUR STYLE PROPOSAL:
ICONS, GLAM, CLASSIC, MINIMAL, INDUSTRIAL, URBAN.

ANDREUCCI & HOISL DESIGN









MINIMAL



"Perfection is achieved not when there is nothing more to add, but when there is nothing else to take away"

Antoine De Saint-Exupéry

ANDREUCCI & HOISL DESIGN



STYLE

MINIMAL

Minimalism is a concept even before a style!

MINIMALISM EMERGED IN THE 1960S AND REFLECTS THE RADICAL SHIFT OF THE ARTISTIC SCENE OF THAT PERIOD. THE ART MOVEMENT FROM THAT TIME WAS MARKED BY A REALITY REDUCTION, A LACK OF EXPRESSIVENESS AND AN EMOTIONAL COLDNESS OF ARTWORKS. THE TERM MINIMAL OR MINIMALISM WAS COINED IN 1965 BY THE ENGLISH PHILOSPHER RICHARD WOLLHEIM IN AN ESSAY DESCRIBING THE ART CONTENT OF ESSENTIAL TRENDS OF THAT TIME. THIS PHILOSOPHICAL CHANGE RAPIDLY SPREAD ACROSS ALL THE CREATIVE DISCIPLINES INCLUDING FASHION, DESIGN AND ARCHITECTURE.

MINIMAL STYLE IS OFTEN EXPLAINED WITH THE FAMOUS MOTTO "LESS IS MORE", ADOPTED BY THE ARCHITECT MIES VAN DER ROHE. IN HIS PROGRAMME, HE EXPLAINS THAT MINIMALISM IS TO STRIP EVERYTHING DOWN TO ITS ESSENTIAL QUALITY AND HAVE ALL ITEMS REDUCED TO THE VERY BASIC AND STRICTLY NECESSARY ELEMENTS YET KEEPING PACE WITH MODERNITY. THIS IS EXACTLY THE REASON WHY MINIMALISM HAS TAKEN ON A VARIETY OF FORMS AND HAS LARGELY ADAPTED TO THE DIFFERENT STYLES WHICH HAVE EMERGED AND DEVELOPED OVER THE YEARS.



ANDREUCCI & HOISL DESIGN

PERFECT GEOMETRIC LINES

THE INTERACTION BETWEEN VOLUMES AND SURFACES REPRESENTS AN UNQUESTIONABLE DISTINGUISHING MARK OF LINK.

THE KITCHEN FEATURES AN INNOVATIVE DOUBLE SOLUTION FOR THE DOOR OPENING: THE ADOPTION OF EITHER A CURVED OR A FLAT CHANNEL ENSURES A HIGHLY AESTHETIC FUNCTIONALITY.





"ARCHITECTURE IS THE LEARNED GAME, CORRECT AND MAGNIFICENT, OF FORMS ASSEMBLED IN THE LIGHT."

LE CORBUSIER



ANDREUCCI & HOISL DESIGN

MONOLITH EFFECT

THE WORKTOP SURFACE CAN BE PERSONALIZED BY CHOSING THE SAME FINISH AS THE FRONTS, TURNING THE LAY-OUT INTO A SEAMLESS WHOLE. THE PURE AESTHETICS OF THE MONOLITH EFFECT ENHANCES THE CLEAN GEOMETRIC LINES, MAKING THE SPACE A PROTAGONIST IN A SEQUENCE OF SOLIDS AND VOIDS.

Kitchen Link integrating SYSTEM



system S resting on the operative top and integrated next to the tall units' area. system M resting on the island. system L resting on the operative top.

e_wall finishes:/system S: structure in canada walnut melamine; Drop-down doors: pure black matt lacquer; Back panels on sink area: lit magnetic glass; /system M: structure in canada walnut melamine; Back panels: at 44 cm fix height in fumè glass; /system L: structure in canada walnut melamine; Wall units: pure black matt lacquer.






 $Finishes: /Doors \ and \ Tops: \ \verb|Pietra| \ Serena| \ \verb|Melamine|; /Snack| \ Top: \ \verb|Canada| \ walnut \ \verb|Laminate|; /Handle-profile: \ \verb|Black| \ Knurled| \ aluminum|; /Channel: \ \verb|Black| \ anodized| \ aluminum|.$



SENSORY RESEARCH











"IT IS A FUNNY PARADOX OF DESIGN: UTILITY BREEDS BEAUTY.

THERE IS ELEGANCE IN EFFICIENCY".

BEN ORLIN

ANDREUCCI & HOISL DESIGN

PEOPLE AT THE CENTER


THE PROJECT CONVEYS THE CONNECTION
BETWEEN THE SPACES: THE MOMENTS WHEN
PEOPLE'S EXPERIENCES ARE THE CENTER AND
THE INTERACTION THAT OCCURS BETWEEN THE
KITCHEN AND ITS USE, CREATING A VERY EFFECTIVE
CONTEXT WHICH CAN BE ENJOYED
AT ANY TIME OF THE DAY.











ANDREUCCI & HOISL DESIGN

 $Finishes:/Doors: \verb|NORDIC| White| \verb|MICALISED| LACQUER|; / Worktop: \\ \verb|K-SOUL| MATT| QUARTZ|; / Snack| Top: COFFEE| ELM WOOD|; / Back| \\ panel: \verb|IN| LIT| MAGNETIC| GLASS|; / Handle-profile: TITANIUM-FINISH| \\ \verb|KNURLED| ALUMINUM|; / Channel: TITANIUM-FINISH| ALUMINUM|.$



Kitchen Link integrating SYSTEM ——Wall $System \ S \ {\tt INTEGRATED} \ {\tt ON} \ {\tt THE} \ {\tt OPERATIVE} \ {\tt WORKTOP};$ System M resting on the island; $\widehat{\operatorname{System}}$ L resting on the operative top and

INTEGRATED BETWEEN THE TALL UNITS.

e_wall finishes:/system S: structure in coffee elm wood; Drop-down doors: pure black matt lacquer; Back panel to sink area: lit and magnetic glass; /system M: structure in coffee elm wood; Back panels: at 44 cm fix height in fumè glass finish; /system L: structure and wall units in coffee elm WOOD.







ANDREUCCI & HOISL DESIGN





"YOU CANNOT THINK OF AN ARCHITECTURE WITHOUT THINKING OF PEOPLE".

RICHARD ROGERS

ANDREUCCI & HOISL DESIGN

CONNECTION

SIMPLE LINES. SQUARE SHAPES. IMPACTFUL PROFILES. AMAZING EYE-CATCHER.
LINK TURNS INTO THE TRIUMPH OF GEOMETRIC LINES IN A THREE-DIMENSIONAL PERFORMANCE OVERCOMING THE CONCEPT OF KITCHEN, WITHOUT COMPROMISING ON THE VALUE OF DOMESTIC AND FUNCTIONAL SPACE.





ANDREUCCI & HOISL DESIGN

Finishes:/Doors: TITANIUM MATT LACQUER AND PAULOWNIA GREY MELAMINE;/Worktops: IN CERAMIC "CALCE TORTORA"; /Worktop: MATT QUARTZ BLACK&MORE; /Handle-profile: BLACK-FINISH KNURLED ALUMINUM;/Channel: BISTROT GREY POWDER COATED ALUMINUM.

Kitchen Link integrating SYSTEM C-Wall

 $\begin{array}{c} \mathbf{System} \ S \ \mathsf{INTEGRATED} \ \mathsf{NEXT} \ \mathsf{TO} \ \mathsf{THE} \ \mathsf{OPERATIVE} \ \mathsf{AREA}; \\ \mathbf{System} \ M \ \mathsf{RESTING} \ \mathsf{ON} \ \mathsf{THE} \ \mathsf{ISLAND}; \\ \mathbf{System} \ L \ \ \mathsf{RESTING} \ \mathsf{ON} \ \mathsf{THE} \ \mathsf{KITCHEN}. \end{array}$

e_wall finishes:/system S: structure in paulownia grey melamine; Drop-down doors: pure black matt lacquer; /system M: structure in paulownia grey melamine; Back panels: at 44 cm fix height in fumè glass finish; /system L: structure in paulownia grey mela mine, wall units in titanium matt lacquer; Back panels: lit and magnetic glass.








STYLE

GLAM

LINK

ANDREUCCI & HOISL DESIGN










"Your home should tell the story of who you are, and be a collection of what you love".

Nate Berkus

ANDREUCCI & HOISL DESIGN



STYLE

GLAM

Unquestionably sophisticated and brilliant, glam style makes your home even more beautiful, recalling the classic taste yet evoking a contemporary spirit.

CUSCIONS DECORATED WITH FEATHERS AND FRINGES, BOUCLÈ POUFS, MARBLE AND GOLD METAL TEA TABLES, UNIQUE MODERN LAMPS CREATING A LUXURY AND CLASSY AMBIANCE.

GLAM RULE IS THAT STRIKING AND DRAMATIC MATERIALS ARE USED TO DECORATE WITH STYLE AND VANITY. THE AMBIANCE AND THE FURNITURE NEED TO CONVEY AN UNCONVENTIONAL ELEGANCE BY SELECTING COLLECTOR'S PIECES.

GLAM DECOR ESSENTIALS INCLUDE: MIRRORS, GOLDEN OR SILVER FRAME AND ANY REFLECTIVE SURFACE PROVIDING A LUXURIOUS AND OPULENT LOOK.

WHICH ARE THE MAIN COLORS OF A GLAM HOUSE? FOR A PERFECT GLAM TOUCH, BEIGE TONALITY CANNOT MISS IN YOUR HOME.

THIS IS ACTUALLY THE MAIN SHADE, FOLLOWED BY BLACK, GREY, CREAM, PURPLE, POWDER, TURQUOISE, OIL BLUE, LILAC AND SAND.

IF YOU WANT TO TURN YOUR ROOM INTO A BRIGHTER AND LIGHTER SPACE, YOU NEED TO PLAY WITH SHADES AND ADD SILVER OR GOLDEN DETAILS: THEY WILL ADD A TOUCH OF GLAM AND WARM UP THE AMBIANCE WHICH WILL SHINE LIKE A GEM

VELVET, BESIDES BEING AN INCREDIBLY RESISTANT MATERIAL, IS UNQUESTIONABLY THE TRUE PROTAGONIST OF GLAM STLYE FABRICS AND COVERINGS: IT ENHANCES ANY SEAT OR DECORATIVE ITEM SUCH AS RUGS OR BOUCLE' POUFS BY ADDING A TOUCH OF CHARACTER AND GENTLE BRIGHTNESS.

CEILING LAMPS AND LIGHTS ARE ANOTHER REMARKABLE ELEMENT WHEN YOU WANT TO CONVEY A STYLISH LOOK TO THE AMBIANCE.

RUGS PLAY AN IMPORTANT ROLE AS WELL, PROVIDED THAT THEY ARE SHOWY

TO DECORATE WITH STYLE AND VANITY, FURNITURE MUST CONVEY ELEGANCE AND ORIGINALITY, PICKING COLLECTOR'S ITEMS AND UNIQUE PIECES IN EITHER DARK OR NEUTRAL WOOD, CRYSTAL, ROUND SHAPES GLOSSY REFLECTIONS, REFINED CHANDELSTICKS, OVAL DINING TABLES AND WALL PAPER IN GLOW



"OUR JOB IS TO GIVE A CLIENT
NOT WHAT HE WANTS BUT WHAT HE NEVER
DREAMED THAT HE WANTED".

DENYS LADSUN

ANDREUCCI & HOISL DESIGN

MORE THAN MINIMAL

DEFINITELY MINIMAL, LINK IS ABLE TO SUIT ALL TASTES
AND STYLES THANKS TO THE LARGE NUMBER OF AVAILABLE
MATERIALS: FROM THE TRADITIONAL TO THE MOST
GLAMOROUS ONES. EXTREMELY CONTEMPORARY STYLE
COMBINED WITH A PERSONAL USER'S TOUCH.

Finishes:/Doors: CHAMPAGNE MICALISED LACQUER; /Wall units and Tall units: HIGH-GLOSS FUMÈ EUCALYPTUS;/Worktops: STAINLESS STEEL CROSS HAIRLINE FINISH BARAZZA; /Snack top: MATT QUARTZ BLACK&MORE; /Handle-profile: BLACK-FINISH KNURLED ALUMINUM; /Flat-channel: BLACK ANODIZED ALUMINUM.

Kitchen Link integrating system $\overline{\text{C-Wall}}$ system M integrated on the island and on the kitchen.

e_wall finishes:/system M island: Structure deep 22 cm in ash noir wood with led light vertically integrated at the center of the side panel; $Back\ panels$: at 44 cm fix height in fume glass finish;

/system M kitchen: Structure deep 22 cm in ash noir wood with Lit and magnetic back panel; Back panels: Lit and magnetic glass.








ANDREUCCI & HOISL DESIGN


SEAMLESS DESIGN

THE AVANT-GARDE CHARACTER OF LINK LIES NOT JUST IN ITS SHAPES, BUT ALSO IN THE CHOICE OF MATERIALS: AN EXAMPLE OF THIS IS THE CONTINUOUS WOOD GRAIN FROM DOOR TO DOOR DESIGNING AN INTERESTING BOOK-MATCHING EFFECT.



SENSORY RESEARCH







ANDREUCCI & HOISL DESIGN

OPENING DOWN THE FULL TALL CABINET'S HEIGHT

AS THE CHANNEL SYSTEM IS AVAILABLE ALSO
FOR THE ARRANGEMENTS OF TALL CABINETS,
THE CLEAN LINE CAN REACH THE FLOOR LEVEL,
THUS PROVIDING A HIGH AESTHETIC QUALITY
AND A CONTINUATION OF THE HANDLELESS DESIGN.







STYLE


URBAN

LINK

ANDREUCCI & HOISL DESIGN















"At times all I need is a brief glimpse, an opening is the midst of an incongruous landscape, a glint of light in the fog, the dialogue of two passersby meeting in the crowd, and I think that, setting out from there, I will put together, piece by piece, the perfect city, made of fragments mixed with the rest, of instants separated by intervals, of signals one sends out, not knowing who receives them".

ANDREUCCI & HOISL DESIGN



STYLE

URBAN

The Urban style is characterized by its intense connections with contemporary arrangements; inspired by metropolitan atmospheres, it takes arguments from the life style in the big cities.

THE EXCHANGE BETWEEN ANTIQUE AND MODERN ELEMENTS IS HIGHLY VALORIZED.

THE URBAN ENVIRONMENT FEATURES BRICKS, EXPOSED PIPING AND BEAMS, WARM-TONED TILES. WIDE AND MODERN WINDOWS CAN ALSO BE PERSONALIZED WITH VINTAGE ELEMENTS.

THE DETAILS AND THE WARM TONES OF WOOD ON FLOORING TURN THE ENVIRONMENT INTO A COZY AND PLEASANT SPACE.



"THE SOUL NEVER THINKS WITHOUT A PICTURE"

ARISTOTELE

ANDREUCCI & HOISL DESIGN

USEFUL IS BEAUTIFUL

FUNCTIONALITY FINALLY GIVES A MEANING
TO AESTHETICS. LINK PROMOTES FUNCTION
THROUGH ITS MINIMAL AND INNOVATIVE DESIGN.
THE PROJECT REALIZES THE CONNECTION
BETWEEN THE SPACES, GIVING PEOPLE'S
EXPERIENCE THE CENTRAL PLACE.



SENSORY RESEARCH









ANDREUCCI & HOISL DESIGN

Finishes:/Doors: Ultra black matt lacquer with edge;/Wall units: Arenaria grey melamine./Top: ultra black matt laminate;/Handle-profile: black knurled aluminum;/Flatchannel: black anodized aluminum.

Link kitchen integrating system \overline{e} —Wall

system M resting on the island functional area; system L integrated above the kitchen worktop.

Finishes System e_wall:/system L: Structure in Silver melamine and wall units in Arenaria Grey melamine; Back panels: Back-lit and magnetic. System M: Structure in Copenaghen oak melamine; /Horizontal sections featuring black ABS edge; /Bottom panel: Specific base cabinet to integrate st.steel channel by Barazza the Structures' Bottom panel can integrate the equipped channels by barazza on 90 cm width.







ANDREUCCI & HOISL DESIGN

Kitchen Link integrating system $\fbox{e}^{-\mbox{Wall}}$ system L resting on the operative top.

 $Finishes \ \ \text{System e_wall:/ system } L\text{:} \ \ \text{Structure} \\ \text{In silver melamine and wall units in arenaria} \\ \text{Grey melamine; } Back \ panels\text{:} \ \text{Back-lit and magnetic.} \\$



ANDREUCCI & HOISL DESIGN

Kitchen Link integrating System C—Wall System M resting on the Island operative top.

Finishes SYSTEM e_wall: SYSTEM M: STRUCTURE IN COPENAGHEN OAK MELAMINE; /Horizontal sections featuring: BLACK ABS EDGE; /Bottom Panel: SPECIFIC BASE UNIT W.90 CM FOR THE INTEGRATION OF STAINLESS STEEL EQUIPPED CHANNELS BY BARAZZA.





"I THINK THAT PEOPLE WANT TO FEEL GOOD IN A SPACE.
ON THE ONE HAND IT'S ABOUT SHELTER,
BUT IT'S ALSO ABOUT PLEASURE".

ZAHA HADID

ANDREUCCI & HOISL DESIGN

A STYLISH TOUCH FOR DIFFERENT ENVIRONMENTS

LINK AIMS TO PROVIDE AN ANSWER TO BOTH AESTHETIC AND FUNCTIONAL REQUIREMENTS. THE GREAT VERSATILITY OF THE PROJECT ALLOWS TO CREATE TASTEFUL SOLUTIONS EVEN IN SMALL CONTEXTS.

Finishes:/Doors: PAPER WHITE MATT LACQUER:/Wall units: SUGI BAN MELAMINE:/Worktop: SILVER LAMINATE:/Handle-profile: BLACK KNURLED ALUMINUM:/Flat-Channel: BLACK ANODIZED ALUMINUM.

Kitchen Link integrating system $\fbox{\textbf{C-Wall}}$ system S integrated in the operative area. System L integrated in the operative area.

 $\label{eq:system} \begin{subarray}{ll} \textbf{SYSTEM L:} & \textbf{STRUCTURE IN SILVER} \\ \textbf{MELAMINE AND WALL UNITS IN SUGI BAN MELAMINE; $\textbf{Drop-down doors: SILVER MELAMINE; $\textbf{SYSTEM $S: STRUCTURE IN SILVER; Back panels: LIT AND MAGNETIC.} \end{subarray}$

WWW.SNAIDERO.COM









ANDREUCCI & HOISL DESIGN

Kitchen Link integrating system $\overline{\text{C-Wall}}$ system S integrated in the operative area.

 $\label{eq:system} Finishes \mbox{ system e_wall:/ system S: structure in silver melamine; $Back panels: back-lit and magnetic.}$



ANDREUCCI & HOISL DESIGN

Finishes system e_wall:/ system L: structure in silver melamine and wall units in sugi ban melamine.

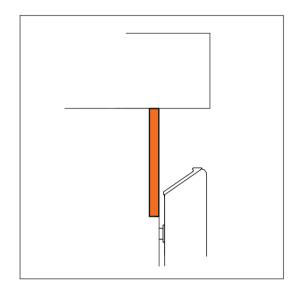


ANDREUCCI & HOISL DESIGN

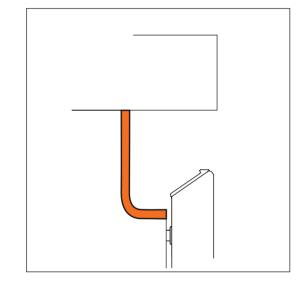
$\mathsf{system}\,L$

IS AVAILABLE WITH VERTICAL LIFT OPENING DOOR, MANUALLY OPERATED (AUTOMATIC OPTION IS AVAILABLE ON REQUEST). THE OPEN AND FUNCTIONAL SETTING TURNS INTO A CLOSED ARRANGEMENT REVEALING AN UPPER OPEN UNIT. A SIMPLE ACTION TAKES A WORKING AREA TO A WELCOMING AND RELAX SPACE, AS THE BEST LIVING.





OPENING SYSTEM FLAT CHANNEL



OPENING SYSTEM CHANNEL



Opening systems

THE MOST CONTEMPORARY KITCHENS FEATURE A CHANNEL-OPENING, AN INNOVATIVE SOLUTION CONCEIVED TO PROVIDE A MINIMALIST LOOK TO THE FURNITURE STYLE: CLEAN AND ESSENTIAL LINES WITHOUT HOWEVER COMPROMISING ON THE FUNCTIONALITY OF THE SELECTED KITCHEN.

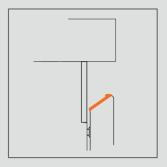
KITCHEN MODEL LINK OFFERS TWO OPENING SYSTEMS: WITH "C" SHAPED CURVED CHANNEL AND WITH FLAT-CHANNEL PROFILE.

BOTH SYSTEMS ENHANCE THE SURFACE FINISHES WHICH, WITHOUT ANY VISUAL BREAK, VARY THE CABINETS' OPENING ASPECT AND CREATE DISTINGUISHED AND FUNCTIONAL UNITS WHILE IMPROVING THE CLEANING OPERATIONS AS COMPARED TO A TRADITIONAL HANDLE.



#LinkStories





OPENING SYSTEM


FLAT CHANNEL

THE DOOR FEATURES A 35-DEGREE SLANTED INTEGRATED PROFILE, MADE IN KNURLED ALUMINUM, AVAILABLE IN THREE FINISHES: STAINLESS STEEL, TITANIUM, BLACK. .

THE SPECIFIC PROFILE-KNURLING IMPROVES THE DOOR OPENING.







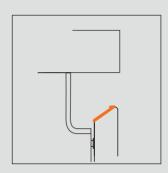
OPENING SYSTEM

FLAT CHANNEL



#LinkStories





OPENING SYSTEM

CHANNEL

THE CHANNEL SOLUTION PROVIDES A CLEAN AESTHETIC AND A COMFORATBLE DOOR

THE DOOR FEATURES A 35-DEGREE SLANTED INTEGRATED PROFILE, MADE IN KNURLED ALUMINUM, AVAILABLE IN THREE FINISHES: STAINLESS STEEL, TITANIUM, BLACK.







TITANIUM

BLACK







OPENING SYSTEM

CHANNEL


STRUCTURE

LINK

ANDREUCCI & HOISL DESIGN








100% LOW EMISSION PANEL

CABINETS' CARCASSES

19MM

THE CABINETS' CARCASSES ARE MADE OF 19 MM THICK PARTICLE BOARD PANELS, HAVING A VERY LOW FORMALDEHYDE EMISSION (LESS THAN HALF OF THE E1 CLASS). THE PANELS, COVERED WITH MELAMINE RESINS TO OBTAIN HIGH ABRASION RESISTANCE AND EASY TO CLEAN SURFACE, FEATURE A FRONT ABS THICK EDGE. THE CABINETS' BACK PANELS ARE MADE OF HDF (HIGH DENSITY FIBERBOARD). THE 19 MM THICK SHELVES ARE MADE OF THE SAME CARCASS MATERIAL AND ARE ADJUSTABLE TO DIFFERENT HEIGHT POSITIONS.



MATERIALS CARCASS STRUCTURE

CARCASS: IGLOO WHITE





CARCASS: MONOLITH GREY

CARCASS: TEXTURE GREY







CARCASS: STATUS GREY

ANDREUCCI & HOISL DESIGN


"THE DETAILS ARE NOT THE DETAILS.
THEY MAKE THE DESIGN".

CHARLES EAMES












ANDREUCCI & HOISL DESIGN



LEONARDO DA VINCI









THE INTELLIGENCE SEEN FROM THE INSIDE

COLLECTION PASSEPARTOUT

THE PROJECT HAS BEEN DESIGNED EXCLUSIVELY FOR SNAIDERO BY TWO PRESTIGIOUS SIGNATURES: ALESSANDRO ANDREUCCI & CHRISTIAN HOISL. THEIR AMBITION WAS TO DEVELOP AN OPEN AND FLEXIBLE SYSTEM, BASED ON CONTAINERS AND TOOLS FEATURING DISTINCTIVE DESIGNS AND MATERIALS, WHICH CAN BE USED IN DIFFERENT WAYS. THE RESULT? A SYSTEM THAT CAN COMPLETELY REVOLUTIONISE LIFE IN THE KITCHEN, THANKS TO ITS NEW FUNCTIONS AND UNEXPECTED SOLUTIONS.

QUALITY CERTIFICATION ENVIRONMENTAL CERTIFICATION

FSC® CERTIFICATION CARB CERTIFICATION

ISO 9001

9001 ISO 14001







Phase II the EPA's TSCA Title 6 and the CATAS Quality Award certification.

FULL GREEN AHEAD!

FUTURE AND SUSTAINABILITY





AIMING AT A SUSTAINABLE GROWTH. FOR US THIS IS AN OPPORTUNITY RATHER THAN AN IMPOSITION. IN OUR OWN SMALL WAY, WE SEEK THE OPPORTUNITY TO ENSURE THE NEEDS OF THE PRESENT WITHOUT COMPROMISING ON THE ABILITY FOR FUTURE GENERATIONS TO MEET THEIR OWN NEEDS. THIS IS WHY EVERY DAY WE STRIVE TO GO BEYOND STANDARDS. BEYOND CERTIFICATIONS, WHILE FOCUSING OUR DECISIONS ON IMPROVING DOMESTIC FINITED MAINT

"OUR SPECIALTY IS TO EXCLUSIVELY MANUFACTURE KITCHENS, GIVING ALL RESPECT TO PEOPLE AND TO THE ENVIRONMENT, BY USING THE BEST MATERIALS AVAILABLE. OUR MISSION IS TO CONCEIVE TIMELESS DESIGNS TO IMPROVE THE QUALITY OF YOUR LIFE."



Snaidero Rino Spa Viale Rino Snaidero, 15 | 33030 Majano (Ud) | Italy

SNAIDERO RINO SPA RESERVES THE RIGHT TO MAKE CHANGES AT ANY TIME IN THE INTEREST OF IMPROVING ITS PRODUCTS. IT IS PROHIBITED TO MAKE EVEN PARTIAL REPRODUCTIONS OF TEXTS, PICTURES OR DRAWINGS OF THE PRESENT CATALOG. ALL RIGHTS RESERVED. BRANDS AND LOGOS SHOWING ON THE PRESENT CATALOG ARE THE PROPERTY OF SNAIDERO RINO SPA AND OF THE COMPANIES THAT ARE DEPICTED RESPECTIVELY.

www.snaidero.com

Direction & Graphic design: Marketing e Comunicazione Snaidero Printed in 2020

www.	snai	dero	com









